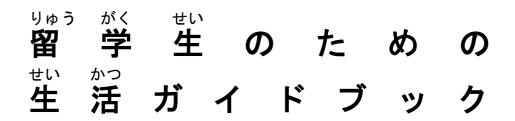
(English)



Living Guide for International Students in Kagoshima



こうえきざいだんほうじんかごしまけんこくさいこうりゅうきょうかい 公益財団法人鹿児島県国際交流協会 Kagoshima International Association

Foreword

Dear international students,

How are you finding life in Kagoshima?

Some of you may have already spent several years in Kagoshima while some of you may be new to Japan. Students starting a new life in Kagoshima may encounter some difficulties in this unfamiliar land and experience some anxiety.

This guidebook aims to help international students living in Kagoshima make the most out of their lives here. It is published with the assistance of the universities, local authorities and international students who are currently living in Kagoshima.

We hope that this guidebook will be of some help in making your student life in Kagoshima more comfortable, enjoyable and safe.

March, 2018

Kagoshima International Association

The Fumiko Higashi International Students Activities Support Program

This guidebook is published as part of the abovementioned support program.

Fumiko Higashi, a native of Yoshimatsu-cho (presently Yusui Town), worked tirelessly for 33 years since 1971 to organize activities and programs to support the daily lives of international students in Kagoshima. She was awarded the 32nd MBC Award, the 1st Nishigin (Nishi-nippon Bank) International Foundation Asia Service Award (presently Nishi-Nippon Foundation Asia Contribution Award) and the Foundation for Encouragement of Social Contribution Long Service Award for her long-term and outstanding contributions. Fumiko Higashi passed away in 2004.

This program was established with contributions from the family of the late Fumiko Higashi, to continue and further her ideals for international exchange.

Table of Contents

1. Laws of Particular Relevance to International Students
(1) Procedures at port of entry
(2) Procedures at the municipal office ••••••••••••••••••••••••••••••••••••
(3) Procedures at the Regional Immigration Office
(4) Special re-entry permit system ••••••••••••••••••••••••••••••••••••
(5) "My Number" system ••••••••••••••••••••••••••••••••••••
2. Daily Life
(1) Housing ••••••••••••••••••••••••••••••••••••
(2) Public utilities ••••••••••••••••••••••••••••••••••••
(3) Postal Service and Banks ••••••••••••••••••••••••••••••••••••
(4) Manners and etiquette in daily life •••••••••••••••••
(5) Other information for daily life ••••••••••••••••••••••••••••••••••••
3. Scholarships and Living Expenses
(1) Scholarships within Kagoshima and in Japan •••••••••••
(2) Loan system to support international students
4. Part-time Jobs
(1) Application •••••••••••••••••••••••••••••••
(2) Recruitment information on part-time jobs
(3) Duration and types of part-time jobs •••••••••9
5. Health, Medical Care, Pension
(1) National Health Insurance 9-10
(2) Medical cost subsidies for international students
(3) Campus health services ••••••••••••••••••••••••••••••••••••
(4) Medical treatment ••••••••••••••••••••••••••••••••••••
(5) National Pension System •••••••••••••••••••••••••••••••
6. Transportation
(1) City tram ••••••••••••••••••••••••••••••••••••
(2) Bus · · · · · · · · · · · · · · · · · · ·
(3) Bicycle rental •••••••••••••••••••••••••••••••

(4) Student fare	• • • • •				• •	• •	••14
(5) Application fo	r a local driver's licens	se/Conversion	of your driver's l	icense	•	• •	••14
(6) Getting to Kag	oshima Airport				• •	•••	••14
(7) Railway	• • • • • • • • •				• •	•••	••14
7. Emergencies							

(1) Sudden illness and accidents			 •••••15
(2) Traffic accidents	• • • • •		 •••••15
(3) Thefts, burglaries and snatches			 •••••15
(4) If you fall victim to a sexual offense			 ••••15-16
(5) Calling an ambulance, the fire brigade	or the polic	ce •••	 •••••16
(6) Crime prevention tips	• • • • •		 ••••16-17

8. Natural Disasters

(1) Typhoons	• •	•	•••	•	•••	•	•	•	•	•	•	•	•	•	•	•	•	•	•	•	•	•	•	•	•	•	•	•	17
(2) Rainy season (1	torr	enti	ial r	ain	s)				•	•	•	•	•	•	•	•	•	•	•	•	•	•	•	•	•	•	•	•	17
(3) Earthquakes		•	•••	•		•	•	•	•	•	•	•	•	•	•	•	•	•	•	•	•	•	•	•	•	•	•	•	17
(4) Eruptions and	d fal	lling	g as	h fr	om	Sa	akι	ura	ajiı	ma	a					•	•	•	•	•	•	•	•	•	•	•	• 1	L7-	18
(5) Evacuation, s	helt	ers	, hc	ow t	:0 0	bt	air	n e	eva	acı	Ja	tic	n	inf	foi	rm	at	ioı	n				•	•	•	•	•	•	18

9. Recreational Facilities

(1) Facilities with free Internet access				•	•	•	•	•	•	•	•	•	•	•	•	•	•	18-1	9
(2) Free Wi-Fi Service ••••••	•	•	•	•	•	•	•	•	•	•	•	•	•	•	•	•	•	19-2	0
(3) Prefectural and municipal libraries		•	•	•	•	•	•	•	•	•	•	•	•	•	•	•	•	20-2	1
(4) Swimming pools and sports facilities				•	•	•	•	•	•	•	•	•	•	•	•	•	•	21-2	2
10. Volunteering																			
(1) About Volunteering Activities	•	-	•	•	•	•	•	•		• •	• •	•	•	•	•	-	•	• • 2	2

11. Related Organizations

(1) Organizations for international students	••••••22-23
(2) International exchange organizations	••••••23
(3) Institutes of higher education •	••••••23-25
(4) Advisory offices	•••••••
(5) Prefectural and municipal offices	••••••27
(6) Police stations	

(7) Doctors Associations (<i>Ishikai</i>) in Kagoshima P	refecture	•	••	•	• •	• • 2	27-28
(8) Bus companies in Kagoshima Prefecture		•••	•••	•	•	• •	• 28
(9) Airline companies in Kagoshima Prefecture		•	• •	•	• •	• • 2	28-29
(10) Ferry companies in Kagoshima Prefecture		• •	•••	•	•	•••	• 29
12. Help desk for foreign Residents							
(1) About the Help Desk		•••	• •	•	•	•••	• 30
Location of Kagoshima Immigration Office, Fukuoka Regional Ir	nmigration Bureau	•	•••	•	•	•••	• 31
Location of Kagoshima City Night Emergency Medical Center		•••	•••	•	•	•••	• 32
Location of Kagoshima International Association • •		•••	•••	•	•	•••	• 33

1. Laws of Particular Relevance to Overseas Students

(1) **Procedures at Port of Entry**

When you have been granted a landing permit at your port of entry, you will be issued with a residence card. Residence cards are issued at the following airports: Narita, Haneda, Chubu, Kansai, New Chitose, Hiroshima and Fukuoka. If you have been issued a residence card, your address can be issued the same day if you bring your passport and residence card to the city or town office where you live within the first 14 days. In any other circumstance (i.e. arriving into an airport that does not offer residence cards) you will also have 14 days from the day you arrive to find an address & register said address at the local municipal/city office from which your residence card will be despatched to your home address.

(2) <u>Procedures at the Municipal Office</u>

As stated above, if your residence address is not written on your residence card, you must inform the local municipality of your moving in status. Likewise, if you move to another city, ward or town you have to go to the municipal office of your original address and make a report in relation to your change of residence. From there, go to the municipal office of your new address and make a report in relation your moving in. (If this sounds too difficult, ask someone who can speak Japanese to come with you to streamline the process).

(3) <u>Procedures at the Regional Immigration Office</u>

The following applications and reports must be made. A new residence card will be issued for (1) and (3).

- ① When a change in one's name, date of birth, gender, nationality/region occurs, a report must be made within 14 days.
- (2) When a residence card has been lost, stolen or damaged, an application for reissuance must be made within 14 days.
- ③ Forpeoplewhohaveaworkingstatus, are overseas students or trainees, when the organization they are affiliated to changes; for people whose status is that of spouse, when they are separated from their spouse by either divorce or death, are portmust be made within 14 days.

(4) Special Re-entry PermitSystem

Foreign nationals holding a valid passport and residence card (or an alien registration certificate (card) deemed to be equivalent to a residence card), who will be re-entering Japan within 1 year (prior to the expiry of their period of stay) of their departure to continue their activities in Japan will not be required to apply for a re-entry permit.

*However, it is necessary to present your residence card at departure.

For reference http://www.clair.or.jp/tagengorev/en/index.html

(A. New Residency Management System & Resident Registration System for Foreign Residents) *This website publishes information about daily life necessary for foreigners living in Japan in multiple languages.

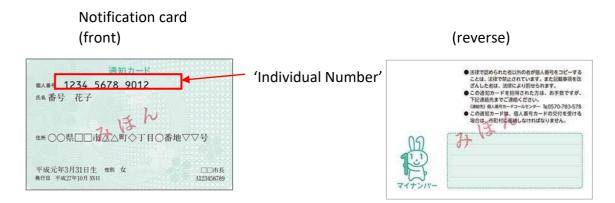
(5) My Number System

Japan introduced the My Number system in October 2015. The Individual Number is a unique number issued to all residents and is necessary for most administrative purposes. For example,

in the instance of buying a car or applying for a part time job your residence card will be required.

All foreign students residing in Japan for more than 90 days will receive an envelope to your residence address from the municipal office you are registered with. Enclosed will be the notification card printed with your individual number.

	\frown
23-467 58 8 8 8 9 9 9 9 9 9 9 9 9 9 9 9 9 9 9 9	激炊ード 和人等号ード交付申請書 在中 転送不要 料金板納 客 復 転送不要 郵便区内特別
	DORDOR CORDINATION/PD



Your individual number is very important. Please do not tear or throw away the notification card and keep it with you. Also, to prevent fraudulent use of your individual number, please do not provide your Individual Number to anyone unless necessary.

For reference https://www.cao.go.jp/bangouseido/foreigners/index.html

2. Daily Life

(1) Housing

A. Renting Private Accommodation

When looking to rent a private property, it is customary to hire a real estate agent. Housing information is also available from real estate magazines. Appointments with the real estate agent and property viewings are free of charge.

If you are unsure about how to start your property search, try approaching the International Student Office on your campus for assistance.

When renting from a private landlord, a guarantor is required and together with the rent, a separate amount (equivalent to several months of rent) is to be paid upfront. This amount

comprises of the deposit (shiki-kin), the key money (rei-kin) and commission for the real estate agent (chukai-ryo) and can range drastically in price.

B. Renting Public Housing

Public housing includes prefectural and municipal housing available for families. A single person is not eligible for public housing.

Note that the waiting list for public housing is rather long, thus be prepared to wait your turn. For more details about the application for prefectural housing, please contact the Housing Policy Office of the Kagoshima Prefectural Government (TEL 099-286-3735). For enquiries pertaining to municipal housing, please contact the relevant city/town hall.

C. Private Apartment Rental

If you are unable to find a guarantor when renting a private apartment, you may approach your university to act as a guarantor. For the university to act as a guarantor, certain conditions such as joining the 'Comprehensive Renter's Insurance for Foreign Students Studying in Japan' will apply. For more information, kindly enquire with the International Student Office at your respective universities.

D. Moving

In order to move to another accommodation, it is necessary to notify your landlord and the real estate agent in advance.

For reference <u>http://www.clair.or.jp/tagengorev/en/index.html</u> (M. Housing / Moving)

*This website publishes information about daily life necessary for foreigners living in Japan in multiple languages.



(2) <u>Public Utilities</u> A. Water

After renting your accommodation, apply to your local water supplier at the city (or town) with your name, address and the date you want to start the service. Charges will be billed according to usage and payment is to be made before the stipulated deadline.

Payment can be made in cash at the city/town hall, banks, post offices or convenience stores by presenting your water bill.

Alternatively, payment can be made through automatic bank transfers from your bank or postal savings account. Upon moving out of your rented apartment, you will have to contact your municipal water supplier for the necessary administrative procedures to turn off the water supply in your apartment.

B. Electricity

In Kagoshima Prefecture, Kyushu Electric supplies electricity at a frequency of 60 hertz and voltage of 100 or 200 volts.

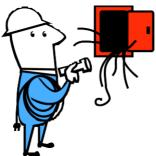
After moving into a rented apartment, contact Kyushu Electric for the necessary administrative procedures to turn on the power supply in your apartment. You may either apply through the internet or fill the 'Application for Power Supply' form (found in a plastic bag hung near the breaker box), seal it in the enclosed envelope and send via post.

Payment of the electricity bill can be done in cash at banks, post offices or convenience stores by presenting the bill from the power company. Alternatively, payment can be made through automatic bank transfers from your bank or

Postal savings account.

Upon moving out, you will have to notify Kyushu Electric. An electrician will arrange to take a reading of your meter on an agreed date which will then aid in the termination procedures.

For more details, please contact the Kagoshima Branch Office, Kyushu Electric on 0120-986-804.





C. Gas

Natural gas is piped in (city gas utility) or available as LPG (liquefied petroleum gas in cylinders), depending on your location. Please confirm with your housing agency the type of gas available when you rent your accommodation.

Note that gas apparatuses differ for different gas types i.e. A gas apparatus for piped gas cannot be used with LPG cylinders.

The payment procedure is the same as mentioned above for water and electricity.

Before moving out of your rented apartment, you will have to contact your local gas supplier for the necessary administrative procedures to turn off the gas supply in your apartment.

D. Refuse Disposal

Every municipality collects burnable and non-burnable rubbish separately. In addition, collection time alongside the categorisation of rubbish will differ depending on the municipality you live.

For example, the rubbish collection schedule for Kagoshima City is as follows:

- Burnable garbage: twice a week
- Non-burnable garbage: once a month
- Plastic containers: once a week
- Cans, bottles, plastic bottles: 2-3 times a month
- Newspapers, leaflets, cardboard, magazines, etc: once a week
- Clothes: twice every month
- Light bulbs, fluorescent lights, (dry cell) batteries: once a month
- Metals: once a month

Household garbage should be sorted according to the appropriate rules and brought out to the designated garbage collection point by the designated time on the scheduled day. Please ask the city or town hall of your residence or your neighbours on how to sort the garbage, the garbage collection schedule and the collection points.



Please do follow these rules to prevent in conveniences such as your garbage being left uncollected.

E. Telephones, Mobile Phones, Internet Access

(A) Mobile Phones

Mobile phones can be purchased at telephone companies or electrical stores. The cost of the mobile phone, calling charges and coverage area differ for different companies and their offered calling plans.

To make domestic calls, dial the area code, followed by the telephone number. When calling numbers within Kagoshima City, dial 099 + telephone number.

To make international calls,

dial 00**(**: telephone company ID code) + 010 + country code + area code + telephone number.

Note that some companies require pre-application to make international calls from mobile phones.

Call rates differ according to the call duration, the time of the call, the area you are calling and the telephone company.

Mobile phone charges will be billed monthly and payment in cash can be made at banks, post offices or convenience stores. Alternatively, payment can be made through automatic bank transfers from your bank or postal savings account.

(B) Internet Access

There are several internet providers. The charges differ depending on the usage plan and service provider. The method of payment is the same as mentioned above for telephone charges.

(3) Postal Service and Banks

A. Postal Service / Post Office

Post offices in Japan offer postal services, manage saving accounts and provide insurance services.

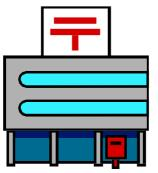
The red ' $\overline{\tau}$ ' symbol marks a postoffice.

Please check the service hours of the post office nearest you as the service hours differ for different branches.

Saving accounts transactions and insurance services are available over the counter only on weekdays.

The table below gives the service hours of the Kagoshima Central Post Office near JR Kagoshima Chuo Station.

	Weekdays	Saturdays	Sundays & holidays
Postal services	9:00 - 19:00	9:00 - 17:00	9:00 -12:30
Counter service after business hours	0:00 - 24:00	0:00 - 24:00	0:00 - 24:00



Savings / Insurance	9:00 - 18:00	No service	No service
ATM	7:00 – 23:00	9:00 - 21:00	9:00 - 19:00

*Please note that most ATMs are unavailable from January 1st to 3rd.

B. Banks and Other Financial Institutions

In Japan, financial institutions such as banks and credit associations provide banking services such as holding cash deposits, facilitating automatic bank transfers for public utility charges as well as credit card charges.

To use these services, it is necessary to open a bank account. You will need your residence card (zairyu card), passport and seal (inkan) to set up an ordinary account. Once you have set up your bank account, you can arrange for automatic bank transfers by presenting your personal seal (inkan), passbook and the payment receipt of last month's bill (This means that the bill for the first month should be paid in cash.)

You can apply for an ATM card at the same time you set up an ordinary account. Cash deposit, withdrawal and payments can be made at an ATM with your ATM card and PIN number, therefore do not forget your PIN number. When using an ATM, simply follow the instructions displayed on the screen.



When unsure, approach a bank clerk for help. The usual banking hours are listed below. However, the availability of ATM services differ for different banks, types of service, days of the week, or time of the day and in certain cases, an additional transaction fee will be imposed. Please research the hours which usage will incur additional transaction fees.

 Counter service hours (not available on weekends and holidays) Monday to Friday 9:00 – 15:00

• ATM

Monday to Friday 8:50 – 19:00 Weekends & Bank Holidays: 9:00 – 19:00

Overseas remittance

Overseas remittance can be made at financial institutions such as post offices and banks. Please ascertain if your nearby post office or bank offers overseas remittance services, and the times and days of service. To remit money overseas, an official ID (Residence Card, passport) and a personal seal (inkan) should be presented at the teller. Overseas remittance will incur bank charges, the amount of which varies according to the objective and amount.

Overseas remittance by online banking, etc.

Overseas remittance can also be made at direct banks that offer services via online banking, ATMs, etc.

For referencehttp://www.clair.or.jp/tagengorev/en/index.html (O. Other daily life issues)*This website publishes information about daily life necessary for foreigners living in Japan in multiple languages.

(4) Manners and Etiquette in Daily Life

A. Moving into a New Neighbourhood

When renting an accommodation, whether public or private, and starting your new life in Kagoshima, it is very important to establish a good relationship with your neighbours.

When moving into a new neighbourhood, it will be good to visit your neighbours and exchange greetings so that people can get to know you.

*Example of a typical greeting:

'My name is 00 and I am from 00. I am an international student of 00

university, and I just moved into the apartment (no. 00) next door. It's nice to meet you and it would be much appreciated if you could help me when I have something I don't understand.'

In Japan, loud noises or causing a ruckus early in the morning or at night are generally frowned upon. If you have to conduct activities that will be loud, it would be the polite thing to inform your neighbours in advance. If you live in an apartment, you should also inform the tenants living on the floor directly below your apartment.

B. Etiquette on Public Transport or in Medical Facilities

What is the mobile phone etiquette like in your country?

In Japan, mobile phones are generally not used on public transport such as buses or trams, as well as in medical facilities such as hospitals. Talking loudly on the buses or trams is also generally frowned upon.

(5) Other Information for Daily Life

A. Personal Seal (inkan)

In Japan, official documents require a personal seal (inkan) with your first or family name engraved instead of a signature. You are advised to make your personal seal at your earliest convenience.

There are 2 types of personal seals: a registered seal and an ordinary one. An ordinary seal is used for paperwork at the city hall, or banks.

You can order a custom-made seal from a seal shop.

Please exercise care and caution when using your seal as there have been cases where inattention during the usage of a personal seal had led to people becoming guarantors of debts without their knowledge.

For reference <u>http://www.clair.or.jp/tagengorev/en/index.html</u> (D. Other notifications >5: Personal seals)

*This website publishes information about daily life necessary for foreigners living in Japan in multiple languages.

B. Bargain Shops and Second-hand Shops

There are many second-hand shops within Kagoshima Prefecture. You can search for more information on these shops on the Internet. Bicycles, furniture, televisions and other household items are available at these shops.

In addition, information on bargain shops can also be obtained from freesheets or from the tutors at your university.

C. Mass Media

(A) Television

There are five TV broadcasting stations (NHK (General TV, Educational TV), MBC, KTS, KYT and KKB) in Kagoshima.

If you have a television, it is necessary to pay a license fee to NHK. The payment can be made in cash at the banks or post offices. Alternatively, payment can be made through either automatic bank transfers or by credit card.

For more information about NHK license fee, please dial the toll-free number, 0120-151515.

(B) Radio

AM radio stations include those of the MBC and NHK (Radio 1, Radio 2), while FM radio stations include those of the FM Kagoshima, Kagoshima City FM (limited to Kagoshima City and its vicinity), and NHK FM.

(C) Newspapers

The Minami Nippon Shimbun is the major local paper while the national papers include the Yomiuri Shimbun, Asahi Shimbun, Mainichi Shimbun and Nihon Keizai Shimbun.

*English, Chinese and Korean newspapers available for browsing at the Kagoshima International Association.

3. Scholarships and LivingExpenses

(1) Scholarships within Kagoshima and in Japan

There are various scholarships available for international students living in Kagoshima. Application information on scholarship application is usually available on a bulletin board and at the International Students Office. Please enquire at the International Student Office or access their website for more information.

(2) Loan System to Support International Students

This system allows international students to obtain loans from the Kagoshima International Association when a large amount of money is needed at one time for medical treatment, tuition, or living expenses.

Loans will be extended for international students to cover their living expenses, rent, medical fees, tuition fees, traveling expenses for a visit back home, etc. The loan limit for living expenses is 50,000 yen while the loan limit for other expenses, depending on the circumstances, is 100,000 yen.

The abovementioned loans are interest-free.

Please enquire at the International Student Office to obtain the requisite application forms. You can also contact the Kagoshima International Association directly.

4. Part-time Jobs

(1) <u>Application</u>

Currently, it is illegal to find work under a Student Visa. If you do want to work, however, you can work part-time jobs after obtaining the 'permission to engage in activities other than that permitted under your status of residence' (part-time work permit) from the Kagoshima Immigration Office, (Fukuoka Regional Immigration Bureau). People who engage in activities not permitted by their visa status such as working part-time without approval will be subject to a fine. Please enquire at the International Student Office on your campus to learn more about the application process.

(2) <u>Recruitment Information on Part-time Jobs</u>

Information about part-time jobs is available from bulletin boards at your university, freesheets dedicated to recruitment advertisements and from friends. You can enquire at the International Student Office on your campus for details.

In addition, the 'International Students Exchange and Support Net' run by the Kagoshima Regional Conference for the Promotion of International Student Exchange is a good source of information. (Besides information about part-time jobs, it also publishes information about events for international students.)

For reference www.city.kagoshima.lg.jp/soumu/shichoshitu/kokusai/en/works/worker.html

(3) Duration and Types of Part-time Jobs

A permit for part-time employment allows students to engage in selected types of work for a total of 28 hours a week during term time, and up to 8 hours a day during longer holidays such as the summer vacation. You are not allowed to work for entertainment and amusement enterprises including bars, cabarets, pachinko parlours, or game centres. These guidelines must be strictly adhered to.

5. Health, Medical Care, Pension

(1) National Health Insurance

Japanese and non-Japanese residents alike are required to be on a health insurance system such as the National Health Insurance system.

Non-Japanese residents with residence status as an 'international student' are required to be on the National Health Insurance, except those who are non-working dependents of a person insured under another health insurance scheme.

Once you are insured under the National Health Insurance, you are required to pay annual premiums to your municipal authorities. Under this scheme, 70% of your medical bills are covered and you will need only to pay 30% of your medical bills.

If you are not insured under any health insurance scheme, you will have to bear all medical costs for any sickness or injury treated at the clinic/hospitals.

Visit the city or town hall of your residence to apply for the National Health Insurance. When your application is completed, a National Health Insurance Card will be issued to you. Please ensure that you do not lose the insurance card as it a very important card.

(2) Medical Cost Subsidies for International Students

Kagoshima International Association (KIA) has a loan assistance program for international students providing loans of up to 100,000 yen for expensive and acute medical needs.

(3) Campus Health Services

Some universities have a student health centre on campus to provide clinical services for health promotion and preventive care. Professional medical staff provides medical treatment for everyday ailments such as the common flu and also provide first-aid treatment for injuries.

The student health centre also offers counselling and help on interpersonal relations, living environment and any other problems you may have. Please feel free to approach the counselling staff with problems you may be uncomfortable sharing with your teachers, peers or seniors. Needless to say, all information will be kept strictly confidential.

(4) Medical Treatment

When visiting a clinic/hospital, you will need to bring along your health insurance card along with cash. Consultation hours vary for different medical institutions, but most places have consultation hours till 17:00 from Mondays to Saturdays. Many hospitals see patients on a first-come-first-served basis and in some cases, you might find yourself waiting hours after registering at the reception.

Please note that very few hospitals receive patients in the evenings (after 18:00), on Sundays and national holidays. If you fall ill or injure yourself at night or on a Sunday/holiday, you will have to search for clinics on standby to provide emergency medical aid (note that emergency duty is rotated).

The names and addresses of clinics on emergency duty are listed on the monthly municipal publication issued by the local authorities. The list is also available on the website of the Kagoshima Prefecture Medical Association.

- The list of clinics on emergency duty on Sundays and national holidays is available at http://www.kagoshima.med.or.jp/touban/
- The list of doctors on off-hour duty on weekdays is available at http://www.kagoshima.med.or.jp/people/touban-hei/index.htm

The Kagoshima City Night Emergency Medical Centre responds to acute abdominal pains, fever and other sudden illnesses. For eye or ENT (ear, nose and throat) treatment, please call in advance to check if the nightshift doctor is available.

A d	d r e	SS	2-22-18 Kamoike, Kagoshima City						
			(please refer to the last page of this booklet for the location)						
Т	Е	L	099-214-3350						
Oper	ning ho	ours	Weekdays and Saturdays: 19:00 to 7:00						

(19:00 to 23:00 for Eye and ENT doctors)

Sundays and holidays including year-end/New Year 6:00pm to 7:00am (19:00 to 23:00 for Eye and ENT doctors) The Kagoshima City Night Emergency Medical Centre is open daily.

For reference <u>http://www.clair.or.jp/tagengorev/en/index.html</u> (F. Medical)

*This website publishes information about daily life necessary for foreigners living in Japan in multiple languages.

(5) National Pension System

The National Pension System is a basic social insurance system that consists of the employee's pension insurance and the national pension, which provides basic pensions to all in the system. All persons residing in Japan between the ages of 20 and 59 including foreigners must enter the National Pension System.

① Entry Procedures

To enter the National Pension System, you should take your residence card, passport and seal to the pension department in your local municipal administrative office. Once entered into the system, you will be required to contribute to the system regularly.

2 Old-age Basic Pension

Senior citizen pension benefits are paid to people who have subscribed to the pension system for a minimum of 25 years, typically when they reach the age 65. Other pensions that give pay outs include the Disability Basic Pension and the Survivors' Basic Pension.

③ Lump-sum Withdrawal Payments

Foreign residents who are not eligible to receive pension pay outs and do not hold a Japanese nationality but have contributed to the national pension for a total of six months or more may claim the Lump-sum Withdrawal Payment upon leaving Japan according to designated procedures. To claim the Lump-sum Withdrawal Payment, please attach the required documents to the application form and send it to the Social Insurance Agency within 2 years of leaving Japan.

The required application forms are available at any social insurance office, branch office of the Social Insurance Bureau, the Pension Consultation Centres and the various municipal administrative offices.

For reference <u>http://www.clair.or.jp/tagengorev/en/index.html</u> (G. Pensions)

*This website publishes information about daily life necessary for foreigners living in Japan in multiple languages.

6. Transportation

(1) <u>City Tram</u>

There is a tram system available in Kagoshima City. There are two routes: Kagoshima-ekimae ~ Kishaba ~ Taniyama; and



Kagoshima-ekimae ~ Kagoshima Chuo-ekimae ~ Korimoto The tram fare is a flat fee of 170 yen for adults and 80 yen for children (elementary school age and below).

(2) <u>Bus</u>

As there are a large number of bus companies operating within Kagoshima Prefecture, please check the route and bus stops in advance because the journey and locations of bus stops may differ for different bus companies and bus routes even if they are headed for the same station.

< When traveling by bus >

- ① Pick up a numbered ticket from the ticket machine when you get on.
- ② Push the 'alight' button to inform the driver that you will get off at the next stop.
- ③ Fares are indicated on a display board near the exit. The fare is displayed under the number corresponding to the number on your ticket. Drop both the fare and the ticket into the fare box when you get off.

< Prepaid IC card >

If you travel by buses frequently, a prepaid integrated chip (IC) card will come in handy. There is the 'Rapica', a prepaid IC card jointly issued by the Kagoshima City Transportation Bureau, Nangoku Kotsu Co. Ltd and JR Kyushu Bus Company and the 'Iwasaki IC Card', issued by Iwasaki Corporation.

Both cards are accepted on all buses.

*How to use a prepaid IC card:

- ① When you get on the bus, tap your IC card on the card reader. The card reader will sound with a 'beep' to indicate that the boarding was recorded. You do not have to pick up a numbered ticket.
- ② When getting off the bus, tap your IC card on the card reader again. The fare is deducted when the card reader sounds with a 'beep'.

(Highway Express Buses)

There are also highway buses operating from Kagoshima city to Fukuoka, Miyazaki, Kumamoto and other areas in Kyushu, as well as to the Kansai region.

One Day Pass

The one-day pass issued by the Kagoshima City Transportation Bureau is handy for people who need to move around the city a lot. At 600 yen for adults and 300 yen for children (elementary school age and below), the one-day pass gives you unlimited rides during the day on city buses, the 'Kagoshima City View' bus and the city tram. The one-day pass is available at the Kagoshima City Transportation Bureau, within city buses and trams, as well as selected convenience stores.







*Please take note that you cannot use this pass for buses operated by Nangoku Kotsu, JR Kyushu Bus Company, Kagoshima Kotsu and Iwasaki Corporation.



(3) Bicycle Rental

Users may borrow and return bicycles at any of the 25 bicycle stations as of June 2019 that have been installed around Kagoshima City.

<How to use>

- ① Register at any of the bicycle stations or online (new users only)
- 2 Pay the basic fee
- ③ Collect a bicycle (from the station) for use
- ④ Return bicycle (to any station)

(5) Pay additional charges (if applicable) Bicycle stations operate 24 hours daily.

<usage time> 24hours





 \langle Bicycle stationangle

<Rental Price>

Membership	Basic Price	Surcharges
1 Day (24 hrs)	¥ 200	After registration, the bicycles can be rented unlimited times while your membership is valid. The first 30 mins of each journey are free.
1 Month (31 days)	¥1,000	There is a surcharge of ¥100/30 min after the first 30 mins of each journey. ※If you return the bicycle to the port and rent it again, you will have another free 30 mins.

If you do not register as a member, and use "Timed Rental" (for those without a mobile phone), the price is ¥200/30 min, which can only be paid by credit card.

<Payment>

- Credit card
- Cash (100 yen coins only)
- Electronic money (only available at the following bicycle stations: JR Kagoshima Chuo Station East Entrance, Kyanse Building, Takamasa, Izumo, Kagoshima City Hall)

For reference Kagorin Support Centre

TEL: 0120-992-599 Website: <u>http://www.kys-cycle.jp/kagorin/</u>

(4) Student Fare

If you travel to school by bus, tram or JR train, a student commuter pass offers large savings. Please enquire at the International Student Office or the Office for Student Affairs at your campus.

(5) Application for a Local Driver's License / Conversion of Your Driver's License

To drive a car or ride a motorcycle in Japan, you must hold a Japanese driver's license or an international driver's license issued by a country that had signed the Geneva Convention. If you hold an international driver's license and drive a car or ride a motorcycle in Japan beyond its validity of one year, you are required to undergo an competency test (depending on the country of your origin, you may be required to sit for a paper and/or driving test) to convert your license to a Japanese driver's license or to apply for a Japanese driver's license. For further details on the administrative procedure, kindly contact the Kagoshima Driver's License Centre, Driver's License Test Division (TEL: 099-565-2295) [JAPANESE LANGUAGE ONLY].

Please note that in Japan, when you purchase a new car or a motorcycle with an engine capacity of 251cc or above, you have to send it for an automobile safety inspection 3 years after the purchase and once every 2 years thereafter. For used vehicles, the safety inspection is conducted once every 2 years.

As damages liable for a car or motorcycle accident are usually very high, it is strongly recommended that you buy both mandatory and voluntary insurance plans when you purchase a car or motorcycle.

For reference <u>http://www.clair.or.jp/tagengorev/en/index.html</u> (N. Transportation)

*This website publishes information about daily life necessary for foreigners living in Japan in multiple languages.

(6) <u>Getting to the Kagoshima Airport</u>

You can get to the airport by taking the airport shuttle bus or by driving to the airport. Bus stops for the airport shuttle bus are located within Kagoshima City and in several other parts of Kagoshima Prefecture. As the bus fare varies with the boarding point, please enquire with the bus company in advance. (A single ticket from any bus stop located within Kagoshima City will cost 1,250 yen. You can also use a prepaid IC card to pay the fare.)

For reference <u>http://www.koj-ab.co.jp/en/ground-transportation/public-transportation.html</u>

(7) <u>Railway</u>

The JR Kyushu and Hisatsu Orange railways operate in Kagoshima Prefecture. There are many different types of train available, such as the Shinkansen (Bullet train), Kaisoku Ressha (Express train), Futsuu Ressha (Normal train) train, etc. They all have different rates and stop at different stations, so do check before boarding. Also, depending on the destination, discount tickets might be available. You may contact the railway companies for more information.

For reference

JR Kyushu Information Centre	TEL: 050-3786-1717	Website: www.jrkyushu.co.jp/ask.html
Hisatsu Orange Railway	TEL: 096-532-5678	Website: www.hs-orange.com/

7. Emergencies

(1) Sudden Illness and Accidents

A. When calling for an ambulance

Call emergency services and ask for an ambulance if you are in need of emergency medical treatment at a hospital for an acute illness or serious injury. The number to call is the same whether you are calling from a landline or a mobile phone and the number is 119.

• Give the operator your name, address, where you are calling from and the type of illness or injury and then follow the instructions given by the operator.

B. When calling the fire brigade

If a fire breaks out in your home or you spot a fire elsewhere, call the emergency services promptly and ask for a firefighting team. Similar to the case of calling for an ambulance, dial 119 and give your name, address and information about the place where the fire occurred. Because fire causes huge losses, stick to the following precautions.

- ① Check carefully potential sources of fire such as the gas valves when you go to bed or leave the house.
- 2 Ensure your cigarette has been fully extinguished.
- ③ The air is very dry during winters in Japan and fires can occur very easily. When using heating devices, keep flammable objects away.

(2) Traffic Accidents

If you have caused a traffic accident and injured someone, the first thing you should do is dial 119 for an ambulance to treat the victim.

You should then dial 110 to call the police to make a police report. Similar to calling for an ambulance, you can make the call from a mobile phone. Give the operator your name, address, the place of the accident and the circumstances, then follow the instructions given.

(3) Thefts, Burglaries and Snatches

Burglary refers to your house being broken into and your possessions stolen while theft refers to your possessions such as your bicycles being stolen. A snatch refers to someone snatching your bag/purse while you are on foot or riding on a bicycle.

In any case, dial 110 for the police; give the operator your name, address, the location of the crime and the circumstances.

Do not disturb the crime scene until the police arrive. You are also advised to check out the location of the police post or station near your residence so that you can contact the police promptly.

(4) If You Fall Victim to a Sexual Offense

The following help lines offer counselling services for victims of sexual offenses (groping, rape, stalking, domestic violence, etc). Please gather the courage to call out for help instead of keeping silent – no one deserves to feel unsafe.

 Police Department Sex Crimes Report Line 110 TEL: 099-206-7867 Calls are usually taken by female officers. If a male officer answers, you can tell him that you want to talk to a female officer and the female officers will return your call.

② Counselling Room, Kagoshima Prefecture Gender Equality Centre TEL: 099-221-6630 / 099-221-6631

The counselling room is a private room where you can talk freely without any worries.

(5) Ambulance - Fire Brigade - Police

Try to speak in Japanese to get the message across effectively. It is also helpful to inform the operator that you are an international student so that they can make appropriate arrangements to facilitate communication.

- ① Calling from a mobile phone or a landline Simply dial 110 or 119.
- Calling from a public phone The call is toll-free.
 When calling from a green payphone, pick up the receiver, push the emergency button below and dial 110 or 119.
 When calling from a grey payphone, pick up the receiver and dial 110 or 119.



Calling from an IP phoneSimilar to calling from a mobile phone or a landline, simply dial 110 or 119.

(6) <u>Crime Prevention Tips</u>

A. Preventing theft

Develop a habit of locking the door every time you leave the house, even if it is only for a few minutes to take out the rubbish. Switching on the outdoor lights to increase lighting also acts as an effective theft deterrent.

B. Protecting yourself from sex offenders

Walking alone at night is dangerous. Walk along crowded or well-lit streets. If you encounter a sex offender, give a cry for help or sound your personal attack alarm to alert people nearby that you are in danger.

C. Preventing theft of your motorcycle or bicycle

Register your motorcycle or bicycle with the police and make sure to always double lock them. It has been shown that registered bicycles have a higher probability of being found than unregistered bicycles. You can process the registration through the store at the time of purchase. As bicycles and motorcycles parked by the roadside are more likely to get stolen, always try to park them at a parking lot.

D. Preventing confidence crimes such as frauds

It is often very difficult to detect a well-conceived scam. Most often than not, victims do not realize that they have been scammed until sometime later. Do not conclude a contract or transfer money to someone else's account without being cognizant of the full details.

When you are offered a suspicious deal, do not sign the contract or make any decisions. Call the police or relevant authorities for advice.

For reference <u>http://www.clair.or.jp/tagengorev/en/index.html</u>

(P. Emergencies / Disasters >1. In an emergency)

*This website publishes information about daily life necessary for foreigners living in Japan in multiple languages.

8. Natural Disasters

(1) <u>Typhoons</u>

Typhoons approach Kagoshima between July and October, with most approaching from late August to September. When a typhoon is approaching, pay close attention to weather forecasts and take the precautions as listed below.

- ① Move items from gardens or balconies to more sheltered places or indoors to prevent them from being blown about by the wind.
- 2 Close your storm shutters to prevent your window glass from breaking due to the impact from objects blown about by the wind.
- ③ Electricity, gas, and water supply services may be suspended hence you are advised to prepare an emergency kit with a flashlight, a portable radio, emergency food rations, etc.

(2) Rainy Season (Torrential rain)

There is a rainy season, known as tsuyu, from June to mid-July. Torrential rain may cause bus or train services to be suspended, and in worse cases, cause floods or landslides. In times of long continuous rain, please pay attention to the weather forecasts.

(3) Earthquakes

Japan is known for being a country of earthquakes.

It is difficult to predict the occurrence of earthquakes. Therefore, you are advised to take everyday precautions such as securing your furniture and confirming the locations of evacuation shelters in advance.

When an earthquake occurs, please observe and be aware of the following.

- ① Close the gas valve and turn off the stove to prevent fires.
- 2 Protect your head with a cushion or a similar item.
- ③ Do not rush outside with bare feet.
 Even after the initial large tremor has subsided, aftershocks may follow.

(4) Eruptions and Falling Ash from Sakurajima (active volcano)

Sakurajima is one of the most active volcanoes in Japan. Even now, it occasionally erupts and emits a large amount of volcanic ash. Should a major eruption of Sakurajima seem likely to occur, it will be notified through TV or radio. You are advised to pay close attention to the updates. The amount of volcanic ash varies each year and the regions on which volcanic ash

will fall depends on the wind direction. The ash falls mostly on Kagoshima City in the summer and on Osumi Peninsula in the winter. As the pile up of volcanic ash on roads may cause traffic accidents, people in some regions may band together to clean up the roads. If such activities take place, please try to lend a helping hand.

In addition, as ash entering the eyes will cause major irritation for contact lens users, it is important to remove your contact lens beforehand.

(5) Evacuation, Shelters and how to obtain Evacuation-related Information

A. General Evacuation Procedures

- ① During torrential rains or typhoons, pay close attention to the radio or TV to obtain weather and disaster updates.
- ② Follow the guidance of a municipal leader, the police, fire brigade, or the neighborhood association. Do not panic and encourage each other during evacuation.
- ③ Confirm the shortest route to the nearest refuge point in advance and evacuate as soon as possible.
- ④ Wear sensible clothing that is not too heavy. It is dangerous to go around barefooted. You are advised to put on track shoes with sturdy soles.
- (5) Bring only bare necessities to the shelter.
- 6 Try to gather your neighbors and evacuate in groups.
- ⑦ Avoid dangerous areas such as slopes or rivers.

Preparations for emergency

Emergency items	Water, canned food, instant noodles, flashlight, radio, first-aid kit, passport, residence card, passport, can opener, candles
Necessary items	10-yen coins (for payphones), extra set of clothes and underwear, cash, passbook, personal seal (<i>inkan</i>), household medicine

B. Shelter, how to obtain evacuation information

Contact the Crisis Management and Disaster Prevention Division of the Kagoshima Prefectural Government (TEL:099-286-2256) or the Disaster Prevention Division of your local authorities.

For reference http://www.clair.or.jp/tagengorev/en/index.html

(P. Emergencies / Disasters > 2. In case of natural disasters)

*This website publishes information about daily life necessary for foreigners living in Japan in multiple languages.

9. Recreational Facilities

(1) Facilities with Free Internet Access

A. Kagoshima City

(a) Yoka Centre Kagoshima Information Corner

Address Kagoshima-shi, chūou-choū 10-banchi kyanse 7/8 floor

Open 9:00-21:00

- Closed Dec. 29 Jan. 3, Cleaning Day is held once every two months, during which the facility cannot be used from 9:00 to 17:00. Usage is still allowed from 17:00 to 21:00 on Cleaning Day.
- N o t e Usage is limited to 1 hr per person, for internet browsing only.
- T E L 099-285-0003
- (b) Sun yell Kagoshima Information Hands-on Corner
 - Address Kagoshima-shi, arata, 1-chome 4-1
 - Open Tue Sat 9:30 21:30, Sun & Holidays 9:30 18:00
 - Closed Mon (If Monday is a holiday, the corner will be closed on the following day instead) Dec. 29 to Jan. 3
 - N o t e Usage is limited to 1 hr per person
 - T E L 099-813-0850 www.city.kagoshima.lg.jp/kyoiku/kyoiku/syogaigaku/shisetsu/shogai/001.html www.qtopianet.com/facility/detail?facility-id=10001

B. Kanoya City

Internet Cornerat the Citizen's Exchange Centre

- Address Kanoya-shi, otemachi, 1-1
- Open 9:00 22:00 daily
- Closed The Centre is open all year-round, but may occasionally be closed due to maintenance
- F e e Usage is free for the first 30 minutes, then 100 yen is charged for every 30 minutes of use
- T E L 099-435-1001

Website <u>http://www.kanoyashimin.jp/</u>

(2) Free Wi-Fi Service

- Kagoshima City Free Wi-Fi Locations
- Tourism Exchange Centre
- Tenmachi Salon
- Museum of Meiji Restoration
- Sakurajima Ferry Terminal Tourist Information Centre
- Yunohira Observatory
- Shiroyama Observatory
- JR Kagoshima Chuo Station General Information Counter
- Kagoshima Arena
- Shuseikan Foreign Engineers' Residence (Ijinkan)
- Sakurajima Yogan Nagisa Park
- Historic Road (Drama of Meiji Restoration)
- Kagoshima Port, Ferry Terminal
- Kagoshima Machiaruki Tourist Information Station
- Terayama Charcoal Kiln
- Sekiyoshi Sluice Gate of Yoshino Leat
 Note: max 30 min per log-in, 8 log-ins per day, for a total of 4 hours per day.



https://www.city.kagoshima.lg.jp/kan-senryaku/miraisenryaku/wifi.html

- ② Tenmonkan Free Wi-Fi Locations
- Centred around the Temonkan Arcade Area
 Note: max 15 min per log-in, 8 log-ins per day, for a total of 2 hours per day.
- ③ Amu Plaza Kagoshima Free Wi-Fi Locations
- Amu Plaza Kagoshima Main store
- Amu Plaza Kagoshima Premium store Note: No maximum usage time during mall operation hours <u>http://www.amu-kagoshima.com/facilities/</u>
- Yamakataya (Kagoshima-city)
 Wi-Fi Locations
- Yamakataya Department Store
 Note: max15minperlog-in,8log-insperday, for a total of 2 hours per day.
 https://www.yamakataya.co.jp/kagoshima/info/wifi
- (5) Kagoshima Prefectural Citizens Exchange Centre Wi-Fi Locations
- 1F lobby Note: max 30 min per log-in, for a total of 4 hours per day. <u>http://www.pref.kagoshima.jp/ac03/infra/info/it/musenspot.html</u>

(3) <u>Prefectural and MunicipalLibraries</u>

- A. Kagoshima Prefectural Library
 - OpenTue-Sat 9:00-21:00, Sun&holidays 9:00-17:00ClosedMon (if Monday is a holiday, the library will be closed on the following day instead)T E L099-224-9511Websitehttps://www.library.pref.kagoshima.jp/

B. Kagoshima Municipal Library

- Open 9:30-21:00 (weekends & holidays 9:30-18:00)
- Closed Tue (if Tuesday is a holiday, the library will be closed on the following day instead) Dec. 29 to Jan. 3, For stocktaking (max. 14 days a year)
- T E L 099-250-8500

Website <u>https://www.lib.kagoshima-city.jp/</u>

- C. Kanoya Municipal Library
 - Open 9:00-17:00
 - Closed Mon (if Monday is a holiday, the library will be closed on the following day instead) Dec. 29 to Jan. 3
 - T E L 0994-43-9380
 - Website http://www.e-kanoya.net/htmbox/syakai kyouiku/library.html







D. Kirishima City Kokubu Library

Open	9:30 – 21:00
Closed	Dec. 29 to Jan. 3, For stocktaking (about 10 days in June)
ΤΕL	0995-64-0918
Website	http://www.lib-kirishima.jp/contents/?page_id=22_

E. Satsumasendai City Central Library

Open	8:45 –21:00
Closed	4 th Thursday of the month,
	For stocktaking (about two weeks in June)
	The library will be open from 8:45 to 17:00 on 31 st December
	and closed on 1 st January.
ΤΕL	0996-22-3542

Website <u>http://www.lib.satsumasendai.jp/</u>

(4) <u>Swimming Pools and Sports Facilities</u>

Various sports facilities are located within the cities and towns of Kagoshima Prefecture. The following is a list of major swimming pools found in the prefecture. For information on other types of facilities, please enquire at the appropriate local authorities.

- A. Kagoshima City
- (a) Kamoike Park Swimming Pool

	Openinghours	Main 50 m pool 9:00 – 9:00 pm (weekdays, weekends and holidays)	
		Sub 25 m pool 9:00 – 9:00 pm (open April to September)	
		*closed from Octoberto March Divingpool 9:00–6:00pm (open May to September)	
		*closed from October to April	
	Studio	9:00 – 9:00pm	
	Closed	Mondays, from Dec. 30 to Jan. 3, For regular inspection (12 days per year)	
		The pool is not open during swimming competitions.	
	TEL	099-251-1288	
	Website	https://www.seika-spc.co.jp/kamoike/	

(b) Kenko-no-moriPark Swimming Pool

Opening hours	8:30 – 8:00pm
Closed	Tue (if Tuesday is a holiday, the pool will be closed the following day instead),
	Dec. 30 to Jan. 2
TEL	099-238-4650
Website	http://www.k-kouenkousya.jp/kenkou/

B. Kanoya City

(a) Kanoya Chuo Park Swimming Pool

()	,			
	Open	Summer Holiday Period		
	Opening hours	10:00 – 4:50pm		
	Closed	Open daily (the pool may be closed occasionally for maintenance)		
	TEL	0994-43-7221		
	Website	http://www.e-kanoya.net/htmbox/sports/pool.html		

- C. Satsumasendai City
- (a) Sendai Swimming Pool

- /		
	Open	June 20 to September 8
	Opening hours	10:00 – 7:00pm
	Closed	Mon (Open on Marine Day and closed on the following day)
	TEL	0996-23-5545
	Website	http://www.satsumasendai.gr.jp/spotlist/1627/

D. Kirishima City

(a)	Kokubu General Swimming Pool				
	Open	Outdoor pool	June to September		
		Indoor pool	throughout the ye	ear	
	Opening hours	Outdoor pool	10:00 –7:00pm	Indoor pool	10:00–9:00pm
	Closed	Mon (except	the first Monday	of the month)	, New Year
	holidays				
	TEL	0995-46-9400			
	Website	http://www.city-kirishima.jp/hoken-taiiku/kyoiku/sport/chikubetsu/kokubu/pool.html			

10. Volunteering

(1) About Volunteering Activities

If you are interested in volunteering, contact the social welfare council of your city or town. The Volunteer Centre set up by the Social Welfare Council of Kagoshima City introduces organizations which are involved in volunteering, and those that are looking for volunteers.

- A. Volunteer Centre, Kagoshima City Social Welfare Council TEL 099-221-6070 <u>http://www.dondon-net.or.jp/place/v-center/</u>
- B. Kanoya City Social Welfare Council TEL 0994-44-2951 <u>http://www.kanoyasyakyou.jp/page12.html</u>
- C. Satsumasendai City Social Welfare Council TEL 0996-22-2355 <u>http://www.satsumasendai-shakyo.com/service/volunteer</u>
- D. Kirishima City Lifelong Learning Volunteer Bank TEL 0995-45-5111

11. Related Organizations

(1) Organizations for International Students

- Kagoshima University
 Kagoshima University Foreign Student Association (KUFSA)
 Facebook <u>https://www.facebook.com/kufsakagoshima/</u>
- B. The International University of Kagoshima International Student Association, International University of Kagoshima
- C. Shigakukan University

Shigakukan University International Student Association

D. Kagoshima Immaculate Heart University International Exchange Association

(2) International Exchange Organizations

- A. Kagoshima International Association
 - Address 1st Floor, Kagoshima Prefectural Citizens' Exchange Centre 14-50 Yamashita-choū, Kagoshima City
 - T E L 099-221-6620
 - F a x 099-221-6643

Website <u>https://www.kiaweb.or.jp</u>

Email <u>kia@kiaweb.or.jp</u>

Facebook <u>https://www.facebook.com/Kagoshima.Intl.Assoc/</u>

B. Kagoshima International Exchange Foundation

- Address 19-18, Kajiya-cho, Kagoshima City (Inside International Friendship Center Kagoshima)
- T E L 099-226-5931
- F a x 099-239-9258
- Website http://www.kiex.jp/
- E m a i l <u>kokusai@kiex.jp</u>

Facebook <u>https://www.facebook.com/kagoshima.kiex/</u>

C. Kanoya International Exchange Association Regional Promotion Division

Address Kanoya CityHall 3rd Floor, 20-1Kyoei-cho, Kanoya City

- T E L 0994-43-2111 Internal line 3394
- F a x 0994-42-2001
- Website <u>http://www.kiea.ne.jp/index.htm</u>

D. Kirishima City International Exchange Association

Address c/oPlanning and Policy Division, Kirishima CityHall 3-45-1 Kokubu-Chuo, Kirishima City

- T E L 0995-45-5111 Internal line 1531
- F a x 0959-46-0566

Website <u>http://www.mct.ne.jp/users/kokusaikoryu/</u>

E m a i l <u>simi-katudo@city-kirishima.jp</u>

E. Satsumasendai-shi International Friendship Association

Address 2211-1, Amadatsu-cho, Satsuma Sendai City

- T E L 0996-22-7740
- F a x 0996-22-7730

Website <u>https://www.kssb-satsumasendai.com/publics/index/18/</u>

(3) Institutes of Higher Education

A. Kagoshima University

Address 1-21-24 Korimoto, Kagoshima City

T E L 099-285-7111

Website <u>https://www.kagoshima-u.ac.jp/</u>

B. The International University of Kagoshima

Address	8-34-1 Sakanoue, Kagoshima City
TEL	099-261-3211
Website	http://www.iuk.ac.jp/

- C. Kagoshima Immaculate Heart University
 A d d r e s s
 2365 Amatatsu-Cho, Satsuma Sendai City
 T E L
 0996-23-5311
 Website <u>https://www.k-junshin.ac.jp/jundai/</u>
- D. National Institute of Fitness and Sports in Kanoya
 Address 1 Shiramizu-cho, Kanoya City
 T E L 0994-46-4815
 Website https://www.nifs-k.ac.jp/

E. Shigakukan University Address 1-59-1 Murasakibaru, Kagoshima City T E L 099-812-8501 Website <u>http://www.shigakukan.ac.jp/</u>

- F. Daiichi Institute of Technology Address 1-10-2 Kokubu-chuo, Kirishima City T E L 0995-45-0640 Website <u>http://www.daiichi-koudai.ac.jp/</u>
- G. Kagoshima Prefectural College
 Address 1-52-1 Shimoishiki, Kagoshima City
 T E L 099-220-1111
 Website <u>http://www.k-kentan.ac.jp/</u>
- H. Kagoshima Immaculate Heart College

Address	4-22-1 Toso, Kagoshima City
TEL	099-253-2677
Website	https://www.k-junshin.ac.jp/juntan/

Kagoshima Women's Junior College Address 6-9 Koraicho, Kagoshima City T E L 099-254-9191 Website <u>http://www.jkajyo.ac.jp/</u>

J. Daiichi Junior College of Infant Education

Address 1-12-42 Kokubu-chuō, Kirishima City

T E L 0995-47-2072

Website <u>http://www.jc.tsuzuki-edu.ac.jp/</u>

- K. Kagoshima National College of Technology
 - Address 1460-1Shinko, Hayato-choū, Kirishima City
 - T E L 0995-42-9000

Website <u>http://www.kagoshima-ct.ac.jp/</u>

(4) Advisory Offices

A. Wage arrears or discrepancies

Labour consultation offices located within Kagoshima Prefecture

 A female advisor is stationed at all following offices. Website: <u>https://jsite.mhlw.go.jp/kagoshima-roudoukyoku/hourei_seido_tetsuzuki/kobetsu_roudou_funsou/seido01.html</u> Opening hours: 8:30 – 17:15 on weekdays (except for national holidays and New Year holidays)

Name	Address	TEL FAX
Kagoshima Labour Bureau GeneralLabourConsultation Corner	c/oPlanningOffice,GeneralAffairs Dept., KagoshimaLabourBureau 13-21 Yamashita-cho, Kagoshima City, 892-8535	T E L 099-223-8239 F A X 099-223-8235
Kagoshima General Labour Consultation Corner	c/o Kagoshima Labour Standards Inspection Office 1-6-3Yakushi,KagoshimaCity,890-8545	TEL 099-803-9640 FAX 099-214-9186
Kajiki General Labour Consultation Corner	c/oKajikiLabourStandardsInspection Office 98-6 Shintomi-cho, Kajiki-cho, Aira-city, Kagoshima, 899-5211	TEL 099-563-2035 FAX 099-563-3348

B. Real Estate Transactions

Name	Address	TEL FAX
Architecture Division,	10-1-15F Kamoike-shinmachi,	TEL 099-286-3707
Kagoshima Pref. Govt.	Kagoshima City 892-8577	FAX 099-286-5635
Kagoshima Pref.Takken	24-4 Uenosono-cho,	TEL 099-252-7111
(real estate) Association	Kagoshima City 890-0052	FAX 099-257-1452
All Japan	34-8 Masago,	TEL 099-813-0511
Real Estate Association	Kagoshima City 890-0066	FAX 099-813-0510

C. Mental and Physical Public Health Centre List

Opening hours: 8:30 – 17:15 on weekdays

(except for national holidays and New Year holidays)

Name	Address		TEL/FAX	Jurisdiction
Kagoshima City Health Centre	11-1Kagoshima-shi, cho 892-8677	Yamashita-	TEL 099-224-1111 FAX 099-803-7026	Kagoshima City

Chuo Health Centre	25-1-11 Kamoike 2-chome, Kagoshima City 890-0063	TEL 099-258-2364 FAX 099-258-2392	
Tobu Health Centre	10-5 Yamashita-cho, Kagoshima City 892-8616	TEL 099-216-1310 FAX099-216-1308	Kazashima Citu
Seibu Health Centre	21-6 Nagayoshi 2-chome, Kagoshima City 899-0023	TEL 099-252-8522 FAX099-252-8541	Kagoshima City
Nanbu Health Centre	1-3-2 Nishi-Taniyama, Kagoshima City 891-0117	TEL 099-268-2315 FAX099-268-2928	
Sensatsu Public Health Centre	228-1 Kumanojo-cho, Satsuma Sendai City 895-0041	TEL 0996-23-3165 FAX0996-20-2127	Satsumasendai City
Aira PublicHealth Centre	3320-16 Matsunaga, ayato-cho, Kirishima City 899-5112	TEL 0995-44-7951 FAX0995-44-7969	Kirishima City
Kanoya Public Health Centre	2-16-6 Utsuma, Kanoya City 893-0011	TEL 0994-52-2103 FAX0994-52-2110	Kanoya City

D. Legal Affairs

Houterasu (Japan Legal Support Centre) Website: <u>http://www.houterasu.or.jp/kagoshima/</u> Opening hours: 9:00 – 17:00 on weekdays (except for national holidays and New Year holidays)

Name	Address	TEL
Kagoshima Regional Office (Houterasu Kagoshima)	Urban Square Kagoshima Building 6F 4- 10 Kinsei-Cho, Kagoshima City Kagoshima, Japan 892-0828	050-3383-5525
Kanoya Branch Office, Kagoshima Regional Office (Houterasu Kanoya Legal Office)	Nansho Bldg. 1F, 14-22 Otemachi, Kanoya City 893-0009	050-3383-5527

E. Police & General Consultations

- (A) Police General Consultation Hotline Rotary telephone: 099-254-9110 Touch-tone telephone: #9110
- X Dial #9110 when calling from payphones, mobile phones, touch-tone and PHS telephones.
- X Calls are accepted 24 hours a day (including weekends and holidays)
- X Police stations also offer consultation services. In an emergency, go directly to the nearest police station.

For reference <u>http://www.clair.or.jp/tagengorev/en/index.html</u>

(P.Emergencies/Disasters>1.Inanemergency)

*This website publishes information about daily life necessary for foreigners living in Japan in multiple languages.

F. Consultation on Unethical Business Practices Kagoshima Prefectural Consumers Centre TEL: 099-224-0999

Name	Address	TEL / URL
KagoshimaPref. Govt.	10-1 Kamoike-shinmachi, Kagoshima City 890-8577	099-286-2111 https://www.pref.kagoshima.jp/
Kagoshima City Hall	11-1 Yamashita-cho, Kagoshima City 892-8677	099-224-1111 http://www.city.kagoshima.lg.jp/
Kanoya City Hall	20-1 Kyoei-cho, Kanoya City 893-8501	0994-43-2111 http://www.e-kanoya.net/
Satsumasendai City Hall	3-22 Kanda-choū, Satsuma Sendai City 895-8650	0996-23-5111 https://www.city.satsumasendai.lg.jp/
Kirishima City Hall	3-45-1 Kokubu-chuo, Kirishima City 899-4394	0995-45-5111 http://www.city-kirishima.jp/

(5) <u>Prefectural and Municipal Offices</u>

(6) <u>Police Stations</u>

Website: <u>http://www.pref.kagoshima.jp/ja07/police/soudan/soudan/index.html</u>

Name	Address	TEL
Kagoshima Chuo Police Station	17-26 Shinyashiki-cho, Kagoshima City 892-0838	099-222-0110
Kagoshima West Police Station	3-8-10 Josei, Kagoshima City 890-0041	099-285-0110
KagoshimaSouthPoliceStation	1 Tokai-cho, Kagoshima City 891-0115	099-269-0110
Satsuma Sendai Police Station	1-1 Harada-choū, Satsuma Sendai City 895-0074	099-620-0110
Kirishima Police Station	3-44-22 Kokubu-chuo, Kirishima City 899-4332	099-547-2110
Kanoya Police Station	3-8-30 Kotobuki, Kanoya City 893-0014	099-444-0110

(7) Doctors Associations (Ishikai) in Kagoshima Prefecture

Doctors Association	Address	TEL / URL
	8-1 Chuo-cho,	099-254-8121
Kagoshima Pref. Ishikai	Kagoshima City 890-0053	http://www.kagoshima.med.or.jp/
	3-10 Kajiya-cho, Kagoshima	099-226-3737
Kagoshima City Ishikai	City 892-0846	https://www.city.kagoshima.med.or.jp/

	70-26 Oshoji-cho, Satsuma	0996-23-4612
Sendai Citylshikai	Sendai City 895-0076	http://www4.synapse.ne.jp/sendaiisikai/index.html
	7-39 Nishihara 3-chome,	0994-43-4757
Kanoya CityIshikai	Kanoya City893-0064	http://www.synapse.ne.jp/kanoyaisikai/
	1 -6-62 Uchiyamada,	
Aira-chiku Ishikai	Hayato-cho, Kirishima	0995-42-1205
	City 899-5106	http://www.minc.ne.jp/airamed/

(8) **Bus Companies in Kagoshima Prefecture**

Company	Address	TEL / URL
Iwasaki Corporation	12-12 Kamoike-shinmachi, Kagoshima City 890-0064	099-259-2888 https://www.iwasaki-corp.com/
Nangoku Kotsu	18-1 Chuo-cho, Kagoshima City 890-0053	099-255-2141 https://www.nangoku-kotsu.com/
JR Kyushu Coach Company	Kagoshima-shi, 890-0819 Yanagimachi 8-27	099-247-2057 <u>http://www.jrkbus.co.jp/</u>

(9) Airline Companies in Kagoshima Prefecture

company	TEL/URL	
All Nippon Airways	TEL 0570-029-222	
(ANA)	https://www.ana.co.jp/	
Japan Airlines	TEL 0570-025-071	
(JAL)	https://www.jal.co.jp/	
Japan Air Commuter	TEL 0570-025-071	
(JAC)	http://www.jac.co.jp	
SkymarkAirlines	TEL 0570-039-283	
(SKY)	https://www.skymark.co.jp/ja/	
Solaseed Air	TEL 0570-037-283	
(SNJ)	https://www.solaseedair.jp/	
Peach Aviation	TEL 0570-001-292	
(APJ)	https://www.flypeach.com/pc/jp	
JetstarJapan	TEL 0570-550-538	
(JJP)	https://www.jetstar.com/jp/ja/home	
FujiDreamAirlines	TEL 0570-55-0489	
(FDA)	https://www.fujidream.co.jp/	
Korean Air	TEL 06-624-3311	
(KAL)	https://www.koreanair.com/	

China Eastern Airlines	TEL 099-219-8888	
(CES)	https://www.chinaeastern-air.co.jp	
China Airlines	TEL 0995-57-9898	
(CAL)	https://www.china-airlines.com/jp/jp	
Hong Kong Airlines	TEL 050-3852-0709	
(CRK)	http://www.hongkongairlines.com/en_HK/homepage	
Hong Kong Express Airways		
(HKE)	www.hkexpress.com/ja	
Eastar Jet	TEL 050-5520-6712 (Holidays: Sat Sun Special)	
(ESR)	https://www.eastarjet.com/	
T'way Air	TEL 06-6224-0123 (Holidays: Sat Sun Special)	
(TWB)	https://twayair.com/	

(10) Ferry Companies in Kagoshima Prefecture

Sea Route	Company / URL	TEL
Sakurajima - Kagoshima	Business Management Division, Ferry Department, Kagoshima City Hall	099-293-2525
	http://www.city.kagoshima.lg.jp/sakurajima	a-ferry/index.html
Tarumizu - Kagoshima	Tarumizu Ferry Co. Ltd.	Kamoike office 099-256-1761 Tarumizu office 0994-32-0001
	http://www.iwasaki-corp.com/marinetp/ta	rumizuferry/
	Nankyu Sempaku (Yamagawa Branch Office)	0993-34-0012
Yamagawa - Nejime	http://nankyu-ferry.com/	
Kashikiiima Kushikina	Koshikijima Shosen	0996-32-6458
Koshikijima - Kushikino	http://www.koshikisho.co.jp/	
Yakushima-	Taneyaku KS Line Co., Ltd	099-226-0128
Tanegashima- Kagoshima	http://www.tykousoku.jp/	
Michima mura Kagashima	Mishima mura Town Hall	099-222-3141
Mishima mura - Kagoshima	http://www.mishimamura.com/livinginfo/442	
Tashima mura Kasashima	Nakagawa Transport Co. Ltd.	099-219-1191
Toshima mura - Kagoshima	http://www.nakagawaunyu.jp/	
Kagoshima-	Maru A Ferry	099-226-4141
Amami- Tokunoshima-	https://www.aline-ferry.com/	
Okinoerabujima- Yoronjima-	Marix Line	099-225-1551
Okinawa	https://www.marixline.com/	

12. Help Desk for Foreign Residents

(1) About the Help Desk

Created in order to help all foreign residents who live in Kagoshima Prefecture. Whether in relation to your **visa** | **work** | **illness** | **pregnancy** | **education** etc., the help desk will be able to give advice related to your specific concerns. The help desk staff will listen to your concerns and give advice for free or point you in the right direction.

The Help Desk is provided in many different languages!

(See below for details)

A Available Days

Tuesday to Sunday (Closed on Mondays *)

*Please note that if a public holiday falls on Monday, the help desk **will still be open**, but will be closed on the next normal working day after that. (During the end-of-year period, it is closed from 29th December to 3rd January)

The Help Desk is available from 9:00 to 17:00.

B Ways of accessing the service

1 Coming directly to the office

Kagoshima International Association Office – (ground floor opposite the passport centre) Map: <u>www.kiaweb.or.jp/service.html#access</u>

Kagoshima Prefectural Citizens Exchange Centre 1F 14-50 Yamashita-Cho, Kagoshima City, 892-0816 Japan

2 By phone

Please call the help desk at 070-7662-4541 The advice is free, but the call may cost depending on your service provider

C Languages Available

Face-to-Face Consultation: English, Japanese, Vietnamese Using an over-the-phone interpreting service: Burmese, Chinese, French, German, Indonesian, Italian, Khmer, Korean, Malay, Mongolian, Nepali, Portuguese, Russian, Spanish, Tagalog, Thai

Kagoshima Immigration Office, Fukuoka Regional Immigration Bureau

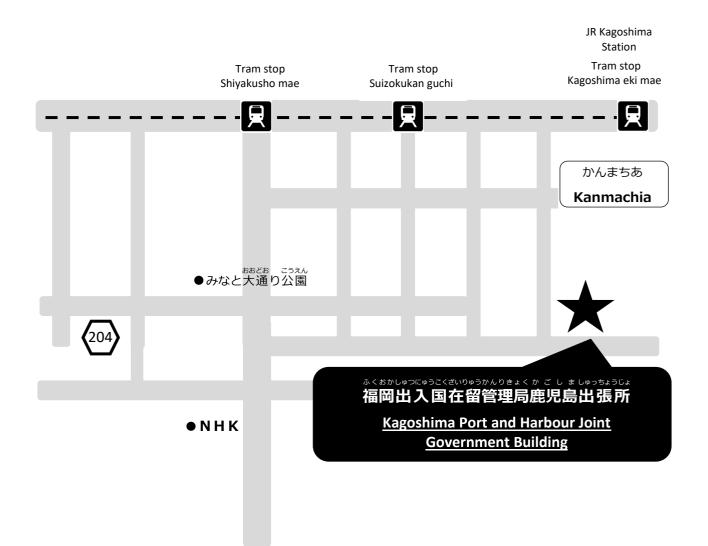
ふくおかにゅうこくかんりきょくかごしましゅっちょうしょ (福岡入国管理局鹿児島出張所)

ふくおかにゅうこくかんりきょくかごしましゅっちょうしょ

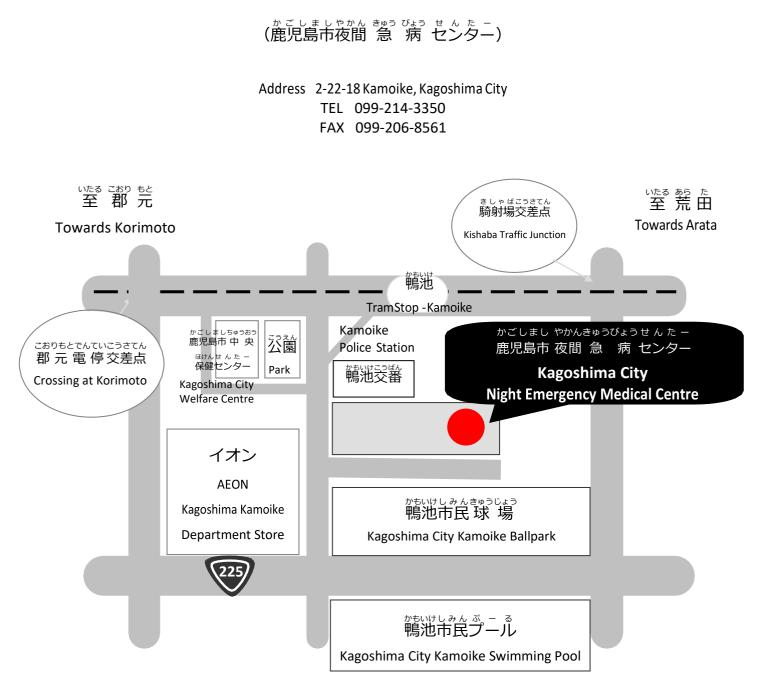
Address: Port and Harbour Joint Government Building, 3F 2-5-1 Hama-machi, Kagoshima City

かごしましはままなかでいたこうだっとうちょうしゃ (鹿児島市浜町2-5-1鹿児島港湾合同庁舎3F)

TEL099-222-5658FAX099-226-3218



Kagoshima City Night Emergency Medical Centre

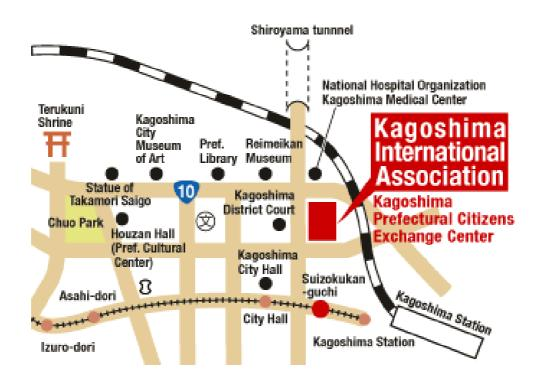


Kagoshima International Association (KIA)

こうえきざいだんほうじんかごしまけんこくさいこうりゅうきょうかい (公益財団法人鹿児島県国際交流協会)

Address: c/o Kagoshima Prefectural Citizens Exchange Centre 1F 14-50 Yamashita-cho, Kagoshima City, 892-0816 Japan

TEL 099-221-6620 FAX 099-221-6643 Email kia@po.synapse.ne.jp



Open Tuesday – Sunday, 9:00 – 17:00

Closed Monday (Theplazawillbeopenifanational holiday fallson Monday, and closed on Tuesday instead), December 29 – January 3